



# **+**IJESRT

# INTERNATIONAL JOURNAL OF ENGINEERING SCIENCES & RESEARCH TECHNOLOGY

# APPLICATION OF RASPBERRY PI BASED EMBEDDED SYSTEM FOR REAL TIME PROTECTION AGAINST ROAD ACCIDENTS DUE TO DRIVER'S DROWSINESS AND/OR DRUNK AND DRIVE CASES

# Kulkarni S. S.<sup>\*</sup>, Harale A.D.

\* SKN Sinhgad College of Engineering, Korti, Pandharpur; India.

#### **DOI**: 10.5281/zenodo.154191

#### ABSTRACT

Present work deals with the application of raspberry pi CPU based sensing system to the detection of driver's lethargy and alcoholism in order to avoid the road accidents. The embedded system consists of 5 megapixel digital camera, alcohole detection sensor and the buzzeer interfaced to the microcontroller. The embedded system is controlled by Raspbian operating system. The system detects real time situation of the driver's vigilance and control over the vehicle. If alcoholic and / or drowsiness tests are positive, it (i) switches on the alarm, (ii) turn off the vehicle's engine via microcontroller based program controlling ignition power source and (iii) sends a sms to the person close to the driver's location.

**KEYWORDS**: MQ6 Alcohol sensor, Haar cascade classifier, raspberry-pi, embedded systems.

#### **INTRODUCTION**

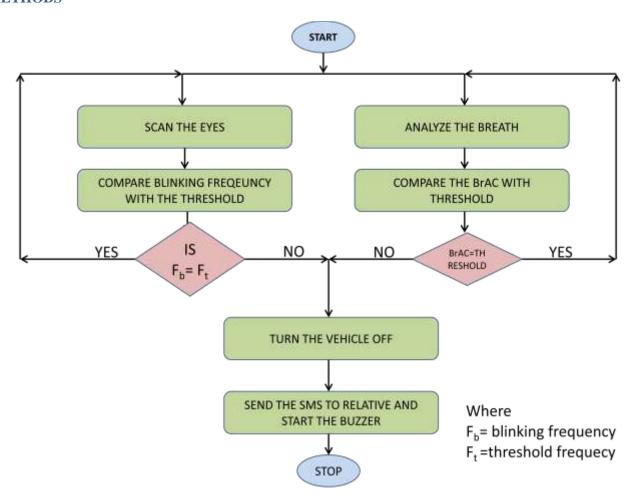
Frequently, the loss of driver's control over the vehicle results in the road accidents. Most of the times, even if the vehicles are flawless; the human errors may result in the fatal consequences. Vehicle drivers lose their control on the vehicle when they are feeling sleepy or when they are consuming liquors. Road accidents cause damage to property as well as life. Thus there is need of development of methods for avoiding hazardous effects of drowsiness on roads [1]. Effective method for the correct identification of drowsiness is iris scan. Researchers have been developing several prototypes and modules for iris scanning. Advanced technologies focused on the development of gadgets for the simultaneous detection of drowsiness and alcohol consumption by the driver. When there is drowsiness, blinking of eyes is abnormal. Detection of frequency of opening and closing rate of eye is fundamental objective kept for developing the prototype. Drowsiness is intermediate stage between wakefulness and sleep that has been defined as the state of progressive impaired awareness associate with the desire or inclination to sleep [6]. In driving drowsiness adds to the probability of accidents. Many traffic surveys shows that driver drowsiness causes 22% and alcoholism cause 33% road accidents [2-4]. Researchers have been trying to prepare different drowsiness detectors [7-16]. The alcohol detectors to avoid drunk and drive accidents have also been the fascinating research issue [17-21]. There are very few research works done to combine the both [22]. It will be interesting to create a system that can detect the drowsiness as well as alcohol intake of car driver and take necessary action on real time basis. Haar transform to detect the rate of blinking and alcohol sensor to be used as a breathalyzer and it measures alcohol content in blood from breath air content (BrAC) [5]. Alongwith the high speed Raspberian system, raspberry-pi board is to be used as CPU.

#### MATERIALS (HARDWARES AND SOFTWARES)

5 megapixel digital camera OVA5647 CMOS QSXGA, alcohol sensor (MQ<sub>6</sub>), Haar cascade classifier, KPEG260 buzzer, raspberry Pi board, RS 232, I2C serial ports and PIC 16F877A microcontroller are used to construct the hardware. The raspbian OS is used as software.



ISSN: 2277-9655 Impact Factor: 4.116



The algorithm of the actions is shown above. We have used Adaptive Boost algorithm to train a cascade of boosted Classifiers based on Haar-like features to detect eyes in facial images. The datasets with positive and negative samples were used as training samples in this system. Haar like features were used to locate eyes on the face and extraction of these parts were done. The features of these parts were extracted using adaboost technique by means of which matching samples were identified. When driver was feeling drowsiness, opening and closing of eyes became frequent or longer closing periods have been seen than normal or fresh mood. Along with opening and closing of the eye, by detecting size of the pupil (which was greater as compared to the normal conditions) gives accurate detection of drowsiness. To detect eye region, Haar transform was applied. After detection area of eye region, opening and closing signaling to alarm.



ISSN: 2277-9655 Impact Factor: 4.116

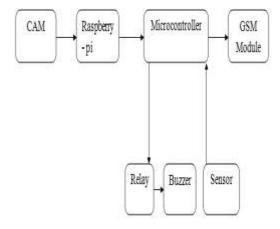


Fig. 1 block diagram of the designed real time system.

DC Power Supply for system is depends on selection of micro controller. We have used PIC 16F877A which runs on 5V supply and this supply can be derived from raspberry pi board hence there is not necessity to use additional supply. A digital camera of 5 megapixel was used to capture real time images. The input from camera was given to Raspberry Pi. For raspberry pi we have used on board pi camera (USB camera can also be interfaced with raspberry pi). Real time images of face were periodically detected. The captured images were sent to the Raspberry pi for further processing. In Raspberry pi board image processing based eye and pupil detected blinking rate of eye, drowsiness level was calculated. And if drowsiness detected, respective signal to PIC microcontroller will be sent by the prepared program.  $MQ_6$  was interfaced with micro controller.

If alcohol content in the breath is detected, (i) this information as an SMS is send to the pre-fed numer via GSM. (ii) The buzzer is turned on.

#### **RESULTS**

As shown in figure 2, the OVA5647 camera has detected (i) complete face position to sense its position and (ii) the eye scan to check the blinking rate. Here for the normal person, we did not find any variation in the number of blinks per 5 seconds. Also the opening and closing time of eyelids was found same as the calibrated time. Then the MQ<sub>6</sub> sensor's signal is fed to the system which is digitally calibrated as voltage *vs* time graph (Figure 3). During the test, the subject was about 10 cm away from the breath-alcohol sensor. The output of the alcohol peak is inverted. The blue curve in the figure corresponds to the breath peak, while the red curve corresponds to the alcohol peak. The peak tailing of the alcohol peak is larger than that of the breath peak, which is mainly due to the characteristics of semiconductor alcohol sensors. The position of the breath peak was same as that of the alcohol peak but the peak-top position for normal peak was smaller (2 sec in this case) than the full width half maxima (FWHM) value of the alcohol peak (15 sec in this case). These results indicate that breath and alcohol peaks in breath containing alcohol can be simultaneously detected by using the the MQ<sub>6</sub> breath-alcohol sensor. As alcohol content in the breath was detected, (i) the informative SMS was send to the pre-fed numer via GSM. (ii) The buzzer was turned on.



ISSN: 2277-9655 Impact Factor: 4.116




Fig 2a. Results Obtained Of Face Detection by Haar cascade face detection using open CV



Fig 2b. Results Obtained for Closed and Open Eye Region Detection By Haar Transform

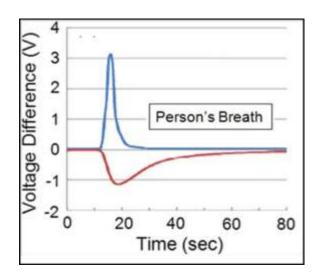


Fig. 3. Simultaneous detection of normal breath and breath alcohol

http://www.ijesrt.com

© International Journal of Engineering Sciences & Research Technology [288]



ISSN: 2277-9655 Impact Factor: 4.116

#### CONCLUSION

The system performs well for drivers' drowsiness and alcohol intoxication detection. This system will give appreciable control over accidents caused by driving after alcohol intake and under drowsiness condition. Implementation will work in real time with acceptable success rate.

#### ACKNOWLEDGEMENTS

Authers are thankful to

- 1) Mr. Amarsingh V. Thakur (Solapur University, Solapur; India) for providing technical assistance in exhecuting the project in real time.
- 2) R and D department, Meen Technologies, India for providing the instrumentation and softwares.

#### REFERENCES

- [1] D. Sarkar and A. Choudhary, "A Real Time Embedded System Application For Driver Drowsiness and Alcoholic Intoxication Detection", International Journal Of Engineering Trends and Technology (IJETT), VOL. 10, APRIL 2014.
- [2] M. Sakairi "Water-Cluster-Detecting Breath Sensor and Applications in Cars for Detecting Drunk or Drowsy Driving" IEEE sensors journal, VOL.12, MAY 2012.
- [3] K. Murata, E. Fujita, S. Kojima, S. Maeda, Y. Ogura, T. Kamei and T. Tsuji, Member, IEEE, Shigehiko Kaneko, Masao Yoshizumi, and Nobutak Suzuki "Noninvasive Biological Sensor System for Detection of Drunk Driving", IEEE transactions on information technology in biomedicine, vol.15, JANUARY 2011".
- [4] R. N. Khushaba, S. Kodagoda, S. Lal and G. Dissanayake, "Driver Drowsiness Classification Using Fuzzy Wavelet-Packet-Based Feature-Extraction Algorithm IEEE transactions on biomedical engineering, VOL. 58, NO. 1, JANUARY 2011.
- [5] Davies, E.R. "Machine Vision: theory, algorithms, and practicalities", Academic Press: San Diego, 1997.
- [6] H. Ueno, M. Kanda and M. Tsukino, "Development of Drowsiness Detection System", IEEE Vehicle Navigation and Information Systems Conference Proceedings, 1994, ppA1-3,15-20.
- [7] R. O. Mbouna, S.G. Kong, and Myung-Geun Chun, "Visual Analysis of Eye State and Head Pose for Driver Alertness Monitoring," IEEE Transactions on Intelligent Transportation Systems, VOL.14, NO.3, pp.1462,1469, SPETEMBER 2013
- [8] C. T. Lin et al, "A Real-Time Wireless Brain–Computer Interface System for Drowsiness Detection," IEEE Transactions on Biomedical Circuits and Systems, VOL.4, NO.4, pp.214,222, AUGUST 2010
- [9] B.-G. Lee, S.-J. Jung, and W.-Y. Chung, "Real-time physiological and vision monitoring of vehicle driver for non-intrusive drowsiness detection," IEEE Transactions on Communications, VOL.5, NO.17, pp.2461, 2469, NOVEMBER 2011
- [10] C. T. Lin et al, "Development of Wireless Brain Computer Interface With Embedded Multitask Scheduling and its Application on Real-Time Driver's Drowsiness Detection and Warning," IEEE Transactions on Biomedical Engineering, vol.55, Issue.5, pp.1582,1591, MAY 2008
- [11] C.A. Perez, V.A. Lazcano, and P.A. Estevez, "Real-Time Iris Detection on Coronal-Axis-Rotated Faces," IEEE Transactions on Systems, Man, and Cybernetics, Part C: Applications and Reviews, VOL.37, NO.5, pp.971,978, SEPTEMBER. 2007
- [12] M.V. Ramesh, A.K. Nair, and A.T. Kunnath, "Real-Time Automated Multiplexed Sensor System for Driver Drowsiness Detection," IEEE 7<sup>th</sup> International Conference on Wireless Communications, Networking and Mobile Computing (WiCOM), 2011, VOL., NO., pp.1,4, SEPTEMBER 2011
- [13] T. Hong, H. Qin and Q. Sun, "An Improved Real Time Eye State Identification System in Driver Drowsiness Detection," IEEE International Conference on Control and Automation, 2007. ICCA 2007, pp.1449,1453, MAY 30 2007-JUNE 2007.
- [14] S. Vitabile, A. De Paola, and F. Sorbello, "Bright Pupil Detection in an Embedded, Real-Time Drowsiness Monitoring System," 24th IEEE International Conference on Advanced Information Networking and Applications (AINA), 2010, pp.661,668, APRIL 2010.
- [15] Tianyi Hong, Huabiao Qin, "Drivers drowsiness detection in embedded system," IEEE International Conference on Vehicular Electronics and Safety, 2007. ICVES., pp.1,5, DECEMBER. 2007.



### [Kulkarni S.S.\* et al., 5(9): September, 2016]

ICTM Value: 3.00

# **ISSN: 2277-9655**

**Impact Factor: 4.116** 

- [16] M.J. Flores, J.M. Armingol, and A. de la Escalera, "Driver drowsiness detection system under infrared illumination for an intelligent vehicle," IEEE Transactions on Intelligent Transport Systems, VOL.5, NO.4, pp.241,251, DECEMBER 2011.
- [17] K. Kojima, S. Tamura, and Y. Omura, "Advanced technique to suppress subject variability for bioimpedance based alcohol-intake detection," IEEE International Conference on Sensors, 2012, pp.1,4, OCTOBER 2012.
- [18] K.I. Arshak et al, "NiO-TiO2 thick-films for detection of alcohol vapours at room temperature," Proceedings of IEEE Sensors, 2004. VOL., NO., pp.681,684 vol.2, OCTOBER 2004
- [19] K. Arshak, E.G. Moore, and C. Cunniffe, "Surfactant treated dropcoated polyethylene adipate carbon black nanocomposite sensor for alcohol vapour detection," Proceedings of the 2006 IEEE on Sensors Applications Symposium, 2006. , pp.151,156, FEBRUARY 2006
- [20] R. Wagiran et al, "Development of a simple in situ instrumentation for detection of breath alcohol and gas leak," IEEE International Conference on Semiconductor Electronics, 2002. Proceedings. ICSE 2002, pp.470,474, DECEMBER 2002
- [21] Shao Jie et al, "Remote Detection of Alcohol Concentration in Vehicle Based on TDLAS," IEEE 2010 Symposium on Photonics and Optoelectronic (SOPO), pp.1,3, JUNE 2010
- [22] D. Sarkar, and A. Chowdhury "A Real Time Embedded System Application for Driver Drowsiness and Alcoholic Intoxication Detection" International Journal of Engineering Trends and Technology (IJETT) – VOL. 10, NO.9, APRIL 2014